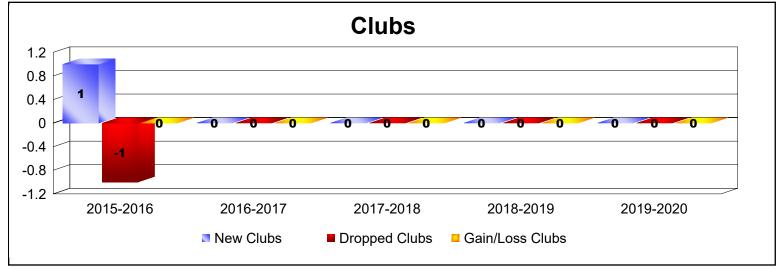
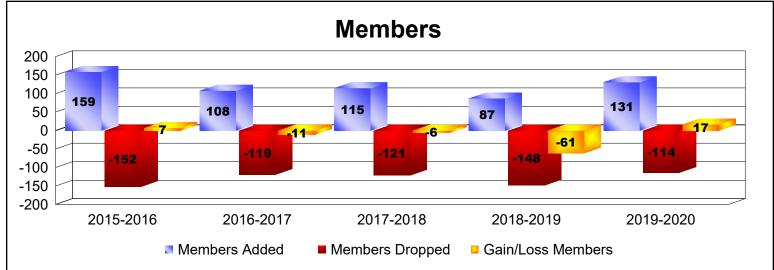
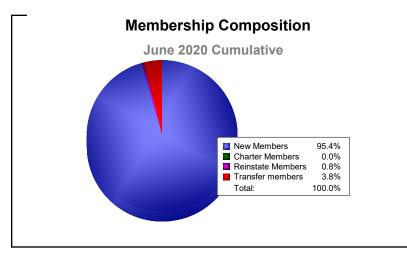
District 110BZ

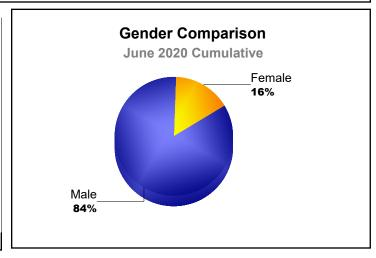
As of June 2020 Cumulative

Year	New Clubs	Dropped Clubs	Gain/ Loss Clubs	New Members	Charter Members	Reinstate Members	Transfer Members	Total Member Added	Total Members Dropped	Gain/ Loss Members
2015-2016	1	-1	0	126	21	11	1	159	-152	7
2016-2017	0	0	0	100	0	5	3	108	-119	-11
2017-2018	0	0	0	110	0	1	4	115	-121	-6
2018-2019	0	0	0	80	0	2	5	87	-148	-61
2019-2020	0	0	0	125	0	1	5	131	-114	17
Average	0	0	0	108	4	4	4	120	-131	-11









MBR0065 Page 1 of 1 7/7/2020 3:42:45AM